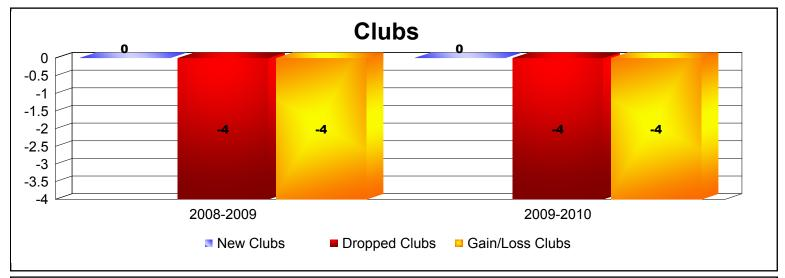
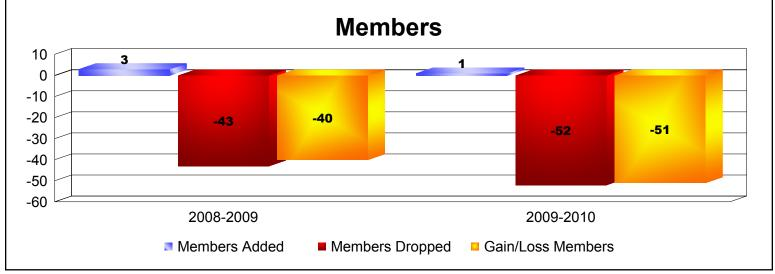

Disbanded Districts

As of June 2010 Cumulative

| Year | New Clubs | Dropped Clubs | Gain/ Loss Clubs | New Members | Charter Members | Reinstate Members | Transfer Members | Total Member Added | Total Members Dropped | Gain/ Loss Members |
|-----------|--------------|------------------|------------------------|----------------|--------------------|----------------------|---------------------|--------------------------|-----------------------------|--------------------------|
| 2008-2009 | 0 | -4 | -4 | 3 | 0 | 0 | 0 | 3 | -43 | -40 |
| 2009-2010 | 0 | -4 | -4 | 1 | 0 | 0 | 0 | 1 | -52 | -51 |
| Average | 0 | -4 | -4 | 2 | 0 | 0 | 0 | 2 | -48 | -46 |









MBR0065 Page 1 of 1 9/12/2013 11:19:08AM